
## **ADEL system**

## **CB123A**

### Intelligent Battery Charger

Thank you for having chosen one of our products for your work. We are certain that it will give the utmost satisfaction and be a notable help on the job.

#### General Description:



#### Application

Application CB battery charger is a range of microprocessor-power supplies witch correctly charge sealed lead-acid and nickel-cadmium batteries at all time maximizing performance and life span. Charge the battery in multi-stage principle, Fast and Trickle and automatically the device, check the battery quality in a lifetime to prevent any risk of damage to the battery and allow leaving the charger permanently connected. Before begin the operations of installation consult the manual.

#### Mains Characteristic

- Nominal Input Voltage: 115-230-277 Vac OUTPUT 1: for connection to Battery Fast and trickle battery charge In according to DIN 41773
- Signalling: Autilitation of the battery of additional of the Arr/3 Signalling: Autilitation of the battery (not available on LC type) Overload and short circuit protections Power limited Battery output Safety isolation in according with EN 60950 Degree of protection IP20 Rail DIN mounting

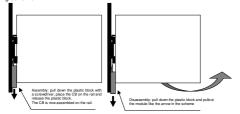
#### Instruction Manual

ADEL system srl Via L. Barchi 9/B 42124 Reggio Emilia (Italy) – Tel. ++39-0522-345518 Fax. ++39-0522-345551 – Internet: www.adelsystem.com

CB123A\_R6 Eng.doc Battery Charger



- The module must be mounted in vertical position. Other modules must have a minimum vertical distance of 10 cm to this power supply in order to guarantee sufficient auto convection. Mounting scheme:



Caution: Switch off the system before connecting the module. Never work on the machine when it is live

#### **Functional Characteristics**


Charging Level Current: With trimmer from 20% to 100% of In. Select the max. battery charge current estimated from 10 to 20% of the nominal capacity
Battery Module (Output 1) 1-2 Pin: Battery input.
Low Battery or Battery replacement: In normal condition with battery in good status: led fault off and contact close (3-4), Any fault status of the battery: led fault on and contact open (3-4)

#### Diagnosis LED

Normal conditions: • Very fast blinking = recovery charging ( when the battery is too low, Under 7 Vdc) • Fast blinking = fast charge • Slow blinking = trickle charge (floating charge) Error conditions, Led Fault on and Led Diagnosis:

- 1 blinking = Reverse polarity battery: Bad input voltage battery.
   2 blinking = Battery not connected.
   3 blinking = Shot ricruit battery element
   5 blinking = Bad battery.(Internal impedance Bad or Bad battery wire connection)

#### **Battery Type Configurations**



- Open Lead: Fast=2.40V/cell Trickle=2.23V/cell
  - Type 123



Cable connection

The following cable cross-sections may be used: At the Input: 0.2+2.5 mm<sup>2</sup> rigid / flexible At the Output: 0.2+2.5 mm<sup>2</sup> rigid / flexible Strip the connection ends: 7mm

Input: The input connection is made by the screw connections L, N, PE

Protection

On the primary side: the device is equipped whit a internally fuse T 4 A. If the internal fuse is activated, it is most probable that there is a fault in the device. If happen, the device must be checked in the factory

2.

On the secondary side Battery and load: The device is electrically protected against short circuits and

On the secondary side Battery and load: The device is electrically protected against short circuits and overload. Inversion polarity: the module is protected against inversion of battery polarity. Over current and output short circuit: the unit limits the output power at max. 36W in normal rating. Battery Test: Automatic. Check polarity and battery. Every 4 hours in trickle charge, make the test of the battery quality. The fault is signalized with relay commutation and diagnosis led blinking.

#### Short circuit and overload

The output current to the battery is selected with the Charge Level trimmer. The maximum power - load of 36W limits the current to the battery.

#### Thermal behavior

The device supplies the nominal output current at ambient temperature of up 50°C. For ambient temperature of over 50°C, the output current must be reduced by 2.5 % per °C increase in temperature. Max 70°C.

# Standards and Certification Electrical safety

The device must be installed in according with EN60950. The device must have a suitable isolating facility outside the power supply unit, via which can be switched to idle. General Standard

All specification are subject to change without notice

Emission : EN61000-6-4 Immunity: EN61000-6-2



INSTRUCTION MANUAL

CB123A\_R6 Eng.doc

Battery Charger

#### Features

h

Input Data	
Nominal Input Voltage (2 x Vac)	115-230-277 Vac
Input voltage range	90 ÷ 305 Vac
Inrush Current (Vn – In)	$\leq 7 \leq 5$ msec.
Frequency	47 ÷ 63 Hz
Input Current (Nominal input Voltage)	0.5 - 0.3 A
Internal Fuse	4 A
External Fuse (recommended)	10 A

Output Data

Dutput Data	
Output Voltage Battery Bulk Charge / Nominal Current	Max 14.4 Vdc / 3 A
Output Voltage Battery Trickle Charge / Nominal Current	Max 13.75 Vdc / 3 A
Adjustment range of charge (In adj)	20 ÷ 100% In
Type of charging characteristic	U/I
End of charging voltage (Bulk charge)	Max 14.4 Vdc
Switching on after applying mains voltage	2.5 sec. Max
Current max	3 A
Efficiency	≥ 81 %
Over Load protection	Yes
Minimum Load	No
Short-circuit protection	Yes
Over Voltage Output protection	Yes
Reverse battery protection	Yes
Fault relay contact characteristics	1 A – 30 Vdc

### Climatic Data

 Ambient Temperature (operation)
 -10 ± +50 °C

 Ambient Temperature (Storage)
 -25± +85 °C

 Humidity; no moisture condensation
 95 % a 25°C

Ge al Data

Isolation Voltage (Input/ output)	3000 Vac
Input ground insulation	1605 Vac
Electrcal safety	EN 60950
Degree of protection	IP 20
Protection class	I with PE connected
Dimension (w-h-d)	45x110x105
Weight	0.3 Kg approx
In according to 2014/30/UE Electromagnetic Compatibility and 2014/35/UE Low Voltage	CE

INSTRUCTION MANUAL



Sealed Lead: Fast=2.40V/cell Trickle=2.27V/cell N/Cd: Fast=Imax, 8 hours max Trickle=10% Imax

Gel Battery: Fast=2.40V/cell Trickle=2.30V/cel N/Cd: Fast=Imax. 4 hours max Trickle=5% Imax

°°;i:

Sealed Lead: Fast=2.40V/cell Trickle=2.25V/cell NiCd: Fast=Imax, 12 hours max Trickle=15% Imax



1.