contrec

Batch Controller

Model 414

Features

- Dual relay outputs
- Overrun compensation
- Remote start/stop
- No-signal alarm
- Ticket printing with time and date
- Displays batch total, preset quantity, flow rate, and accumulated total



Overview

The 414 Batch Controller is suited to flow applications where precise measurement and control of batch quantities is required. *Batch total, flow rate, accumulated total* and *preset value* can all be displayed in engineering units on the large LCD display.

The 414 will interface to most flowmeters with versions available for pulse and analog inputs.

Batch Features

Automatic Overrun Compensation

Based on previous batches, the 414 will automatically compensate for any overrun which may be caused by slow closing valves.

Batch Limit

A maximum batch quantity can be programmed during set-up, so that the operator cannot enter a batch size that exceeds this limit.

Signal Time-out

If the flow signal cuts out midway through a batch, the output relays are de-energised, and an alarm signalled via an open collector output.

Remote Start/Stop

Remote push-button switches can be connected to the rear terminal strip, to start and stop batches.

Auto Restart

The 414 can be programmed to automatically restart the batch after a preset time delay.

Count Up/Down

The instrument can be programmed to count up from zero, or to count down from the batch quantity.

End of Batch

An End of Batch signal is provided via an open collector transistor output.

contrec

Batch Controller

Model 414

CONTREC SYSTEMS P/L Unit ID 001 Delivery No. 03/07/1999 Date 13:08 Time Delivery Total Ltrs 120.4 Accum. Total Ltrs 533.2

Models Available

Model 414A

Analog input version with both linear and square law input relationships.

Model 414B

Frequency input version that will accept pulse and open collector inputs from opto-sensors or Hall effect devices.

Model 414D

Frequency input version with an input conditioning card capable of accepting mV signals from coils, 2-wire proximity sensors, reed switch inputs and most other pulse type signals.

Model 414H

For applications where batches are very short (<15 seconds) the 414H features a response time of less than 20ms

The input is identical to the 414D but the scaling factor is limited to 4000 and the input frequency range is limited to 8kHz.

Model 414Q

Quadrature input version where the flowmeter produces two pulse or square wave signals 90° out of phase. Through the phasing of signals, forward and reverse flow can be detected.

Model 414LA

4-20mA temperature input version with temperature correction for general chemicals, petroleums to API tables and LPG (see separate data sheet).

Model 414LR

RTD temperature input version with temperature correction for general chemicals, petroleums to API tables and LPG (see separate data sheet).

Operation

Four key switches on the front facia, enable the batch quantity to be set, and batch operations to be started, stopped or reset.

To set a batch quantity, the **BATCH SET** key is pressed, and then the
▷ and △ keys can be used to change and increment digits. Once set, the **BATCH SET** key is again pressed to return to Run mode.

Keypad operations are straight forward and four LED's indicate the operational status at all times.

In Run mode, the **DISPLAY** key can be used to display flow rate, batch and accumulated total.

The unique four key function simplifies operation, making the instrument suited to use by operators with minimal training.

Versatile performance options

The instrument will operate from 12 to 28V dc or from 100/110/220V ac mains.

The facia is fully watertight to IP65 (Nema 4X) and is resistant to most chemicals.

The standard instrument is supplied as panel mount. Field enclosures and explosion proof enclosures are optionally available.

Computer/Printer Interface

An RS232 and RS422/485 option is available for interfacing to computers and printers. The interface allows the Batch Controller to be fully controlled from a computer via an ASCII protocol.

Software drivers are included for a number of printers and can print a ticket with time and date, a sequential delivery/batch number and the batch and accumulated totals. An optional header for the ticket can also be printed.

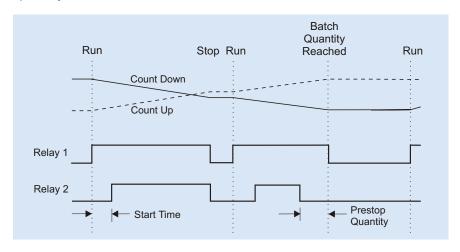
One or two stage valve control

Two output relays provide control for single or dual stage valve operation.

The first relay will energise at the start of the batch, and de-energise when the batch is complete.

The second relay can be programmed to energise at a set time after the start, and to de-energise at a set quantity prior to completion of the batch. This feature enables a slow startup and slow shutdown of the flow.

The Batch Controller can also be programmed to count up from zero or down from the Batch quantity.



General

Display 6 digit 0.7" (17.8mm) high LCD.

Display Update Rate 0.25s.

Data Retention All set-up parameters and totals are stored in a non-volatile memory with

10 years retention.

Pulse Output Open collector output with a 10ms pulse

produced on each increment of the

accumulated total.

Max Output: 49 pulses per second.

Max Current: 100mA.

Transducer Supply 8-24V dc field adjustable,

50mA maximum.

Relays

Max Power: 1250VA.

Max Voltage: 250V ac, 30V dc.

Max Current: 5 Amps.

Power Requirements

dc Supply: 11.5-28.5V dc, 200mA typical current

(no options).

ac Supply: ac mains set internally to 95-135V ac or

190-260V ac.

Operating Temperature

0 to 55°C.

Approvals

Electrical ETL (US) approved to UL 508 and CSA.

Interference CE Compliance.

Enclosures CENELEC, FM, CSA and SAA approved

enclosures available for hazardous

areas.

Frequency Input Models

Frequency Range

Minimum: 0.25Hz on Rate, 0Hz on Total.

Maximum: 10kHz (except 414H which is 8kHz).

Scaling Range 0.1000 to 50,000.

0.1000 to 4,000 (414H).

Analog Input (Model 414A)

Inputs Isolated 4-20mA, 0-20mA & 0-10V.

Input Impedance

Current: 250 ohms. Voltage: 10K ohms. Accuracy 0.075%.

Span 0.1000 to 50,000.

Cutoff Point A low flow rate cutoff can be programmed

below which flow is not registered.

The cutoff is programmed as a percentage

of span.

Relationship Linear, square root or programmable

power between 0 and 9.99.

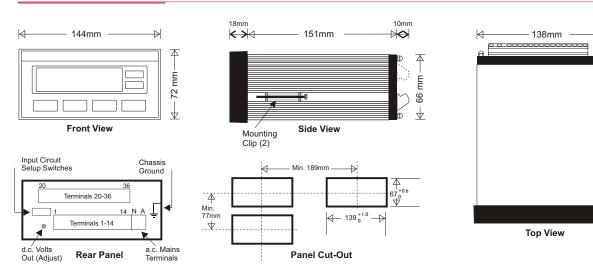
Optional Enclosures

Field Enclosures IP65 (Nema 4X).

Explosionproof Enclosures

Important: Specifications are subject to change without notice.

Dimension Drawings



Terminal Descriptions

Terminals Common to all Models								
No.		No.]					
1	Calibration	29	Remote Stop Switch					
2	Switch Common	30	End of Batch Signal					
		31	Relay 2 Normally Open					
11	DC Power Out	32	Relay 2 Normally Closed					
12	DC Ground	33	Relay 2 Common					
13	DC Power In	34	Relay 1 Normally Open					
		35	Relay 1 Normally Closed					
28	Remote Run Switch	36	Relay 1 Common					

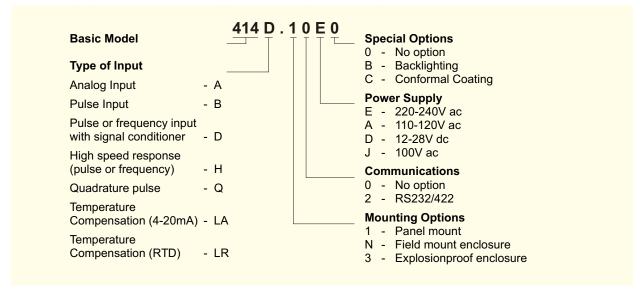
RS232/422 Option (All Models)					
20	RS232 Signal Ground				
21	RS232 Data In				
22	RS232 Data Out				
23	RS422 (-) Data Out				
24	RS422 (+) Data Out				
25	RS422 (-) Data In				
26	RS422 (+) Data In				
27	RS232 CTS				

Terminals specific to each Model

No.	414A	414B	414D 414H	414LA	414LR	414Q	No.
3	Not Used	Not Used	Not Used	Flow Input Ch. 2	Flow Input Ch. 2	Flow Input Ch. 2	3
4	Display Switch	Not Used	Display Switch	Not Used	PT100 (+)	Not Used	4
5	Batch Set Switch	Not Used	Batch Set Switch	Temp (4-20mA)	PT100 Signal (+)	Not Used	5
6	Not Used	Not Used	Not Used	Not Used	PT100 Signal (-)	Not Used	6
7	Flow Alarm	Not Used	Flow Alarm	Flow Alarm	Flow Alarm	Flow Alarm	7
8	Flow Common	Flow Common	Flow Common	Flow Common	Flow Common	Flow Common	8
9	Flow Signal (mA)	Flow Signal	Flow Signal	Flow Input Ch. 1	Flow Input Ch. 1	Flow Input Ch. 1	9
10	Pulse Out	Not Used	Pulse Out	Pulse Out	Pulse Out	Pulse Out	10
14	Flow Signal (Volts)	Not Used	Not Used	Flow Input (4-20mA)	PT100 (-)	Not Used	14

Ordering Information

When specifying please indicate model(s) required using the following method.



Distributed by:

Contrec Pty Ltd
22 Hall Street Hawthorn East, Melbourne 3123 AUSTRALIA
Tel: +61 3 9822 8966 Fax: +61 3 9822 8329 Email: sales@contrec.com.au

a Delft Instruments company

Contrec - USA, LLC

916 Belcher Drive Pelham AL 35124 USA Tel: (205) 685 3000 Fax: (205) 685 3001 Email: contrec@contrec-usa.com

Contrec Europe Limited

PO Box 436 Sowerby Bridge, West Yorkshire HX6 3YA, UK Tel: +44 1422 829 940 Fax: +44 1422 829 941 Email: sales@contrec.co.uk

Website: www.contrec.com.au